

The Scientific Journal of King Faisal University



Basic and Applied Sciences

Growth and Survival of Goldfish (Carassius auratus) Juveniles Fed Tubifex, Custard Meal and Commercial Feeds

Roshmon Thomas Mathew¹, Sudip Debnath², Pankaj Kundu², Yousef Ahmed Alkhamis¹³, Md. Mostafizur Rahman⁴, Md. Moshiur Rahman², Md. Golam Sarower², Sheikh Mustafizur Rahman²

¹Fish Resources Research Center, King Faisal University, Al Ahsa, Saudi Arabia

² Fisheries and Marine Resource Technology Discipline, Khulna University, Khulna, Bangladesh
³ Department of Animal and Fish Production, College of Agricultural and Food Sciences, King Faisal University, Al Ahsa, Saudi Arabia
⁴ Diszter and Human Security Management, Bangladesh University of Profassionals, Dhaba, Bangladesh 4 Disası

ister and Human Security Managements, Bangladesh University of Professionals, Dhaka, Bangladesh						
	LINK	RECEIVED	ACCEPTED	PUBLISHED ONLINE	ASSIGNED TO AN ISSUE	
	https://doi.org/10.37575/b/vet/210080	28/11/2021	12/02/2022	12/02/2022	01/06/2022	
	NO. OF WORDS	NO. OF PAGES	YEAR	VOLUME	ISSUE	
i de la composición d	5329	6	2022	23	1	

ABSTRACT

An experiment was conducted to investigate suitable feed for *Carassius auratus* juveniles. 30-day-old juveniles (3.31±0.14 cm and 0.84±0.3 g) were reared in glass aquaria (50×30×30 cm³) at stocking density of 10 juveniles/aquaria in triplicates. The juveniles were fed four different feeds, *Tubifex*, egg custard, commercial feed, and aquarium feed, twice daily until satiation. After 28 days of trial, fish fed custard and Tubitex had significantly higher survival rates (91% and 88%) than those fed aquarium feed (81%, P < 0.05) and commercial fish feed (75%, P < 0.05). The final length, weight, absolute growth rate and metabolic growth rate were significantly varied among the treatments (P < 0.05). However, no significant differences were evident in weight gain and SGR (P > 0.05). The fish fed custard and *Tubifex* were comparable in terms of growth performance (P > 0.05) while a significantly lower growth rate was found in fish fed commercial feed (P < 0.05). Fish fed Tubifex and custard had significantly higher protein content (15.28% and 14.86%, respectively) than those fed commercial fish feed (13.41%) and aquarium feed (12.21%). The overall findings suggest that the formulated egg custard can promote growth and survival in goldfish.

KEYWORDS
Ornamental fish, <i>Tubifex</i> , egg custard, juveniles, growth performance
CITATION

Mathew, R.T., Debnath, S., Kundu, P., Alkhamis, Y.A., Rahman, M.M., Rahman, M.M., Sarower, M.G. and Rahman, S.M. (2022). Growth and survival of goldfish (Carassius auratus) juveniles fed Tubifex, custard meal and commercial feeds. The Scientific Journal of King Faisal University: Basic and Applied Sciences, 23(1), 30-5. DOI:10.37575/b/vet/210080

1. Introduction

The rising interest in rearing ornamental fish has led to an increased international aquarium fish trade. Among the widely accepted ornamental fish, goldfish (Carassius auratus) is one of the commercially important species. It was originally popular from China to Eastern Europe and has now spread all over the world due to its wide range of morphological adaptation and diversity (Ota and Abe, 2016). Nowadays, this species is mostly reared in an intensive culture system where the growth of the fish largely depends on the nutritional quality and quantity of the food provided (Kaiser et al., 2003). Food quality as well as availability affect the fish growth in all life stages and have a great influence on successful aquaculture. In a production cycle, the earlier life stage is considered the most crucial stage for most fish species (Abi-Ayad and Kestemont, 1994). The earlier life stage of goldfish requires specific environmental conditions including appropriate feeds to survive and grow (Kestemont, 1995).

The larval rearing of non-salmonid fish such as goldfish and carp largely relies on the culture of live feeds, although several efforts have been made to find suitable alternatives (Bryant and Matty, 1980). In general, living feed organisms contain higher crude protein (60-65%), moderate lipids (8-9%) and lower crude fiber (4-5%) (Sharma, 2020). Different live feeds, such as Branchionus, Chirononus, Moina, Tubifex and Artemia have long been used for rearing the larvae or juveniles of various fish species (Cruz and James, 1989; Evangelista et al., 2005; Fermin and Recometa, 1988). Among the live feeds used in fish larvae culture, Artemia nauplii is the most widely used food item. However, the demand for Artemia cysts has exceeded the supply, and prices have risen exponentially, creating a bottleneck for the expansion of hatcheries (Lavens and Sorgeloos, 2000; Sorgeloos et al., 2001) and increased problems for developing countries in terms of affordability (Evangelista et al., 2005). Thus, research leading to the use of an alternative feed or at least optimization of cyst usage can reduce production costs.

Tubifex is one of the potential live feed candidates because of its substantial use as a nutritious food commodity for fish larvae. Although it grows in waste water with health hazard issues and the risk of spreading certain protozoan diseases in fish (Brinkhurst, 1996), the availability and appropriate size make this candidate prominent in the aquarium business as well as the commercial fish business. Moreover, *Tubifex* is rich in protein and essential fatty acids such as n-3 (C18: 3n-3 and C20: 5n-3) and n-6 (C18:2n-6 and C20:4n-6) fatty acids (Görelşahin et al., 2018; Yanar et al., 2003). It has already been established to increase the growth performance of different fish species such as Chitala chitala (Sarkar et al., 2007), Clarius macrocephalus (Santiago et al., 2003), Notopterus chitala (Sontakke et al., 2019), and Sander lucioperca (Bódis et al., 2007). Furthermore, several studies reported *Tubifex* as an alternative to Artemia for different fish species such as catfish (Arslan et al., 2009; Evangelista et al., 2005). Beside live feeds, studies reported that formulated egg custards are also used for larval rearing of different fish species and attained better results than commercially available formulated feeds (Malla and Banik, 2015). Formulated feeds are specially aimed to achieve optimal growth of certain fish species with species-specific, appropriate and adequate nutritional composition(Sultan Mohideen et al., 2014). Moreover, these feeds are also being targeted to attain lower conversion ratio to minimize the feed cost.

Hitherto, there is no study comparing the effect of live feed and egg custard on goldfish. Therefore, the present study was undertaken to investigate the effects of live feed (Tubifex), homemade egg custard and two commercial feeds (fish feed and aquarium feed) on growth, survivability, and body protein content of the goldfish (*C. auratus*).

2. Materials and Methods

2.1. Feeds:

Four experimental feeds, namely *Tubifex*, homemade egg custard, commercial fish feed (Quality Feeds Limited, Bangladesh) and aquarium feed (Sky Fish, China), were used in this study. Commercial fish feed was collected from the local feed market. Live *Tubifex* and aquarium feed commonly used for goldfish were collected from local aquarium shops. *Tubifex* was chopped into small pieces using a disinfected blade and scissors, and preserved in a refrigerator (-18°C) in the form of a small cube until use. The egg custard was prepared using several ingredients, as presented in Table 1. The ingredients were blended, and the mixture was boiled in an autoclave for 30 min. at 110–118°C. After cooling, it was cut into small pieces, individually wrapped with polyethylene film, and stored at -18°C until used. Moisture and protein contents of the experimental feeds are presented in Table 2.

Ingredients	Unit
Cornflower	50 g
Agar powder	20 g
Milk powder	500 g
Egg	325 g
Cod liver oil	5 g
Prawn meat	100 g

Table 1: Ingredients (g/kg) used for preparing egg custard (Nik Sin and Shapawi, 2017).

Table 2: Moisture (%) and protein (%, dry weight basis) of four different dietar	v treatments.

Dietary treatments	Moisture (%)	Protein (%)
Tubifex	82.28±0.32	55.64±3.3
Custard	70.23±0.41	43.08±2.54
Commercial fish feed	11.45±0.27	29.17±0.54
Aquarium feed	11.26±0.19	18.80±0.73

2.2. Fish Rearing:

Thirty-day-old goldfish juveniles were collected from the local fish breeders of Khulna city, Bangladesh and transported in oxygenated polythene bags to the Fish Physiology Laboratory of the Fisheries and Marine Resource Technology Discipline, Khulna University, Khulna, Bangladesh. Fish were randomly stocked in 12 rectangular glass tanks (50×30×30 cm³) each containing 15 liters of water. All tanks were adorned with an air stone to ensure sufficient dissolved oxygen (DO). Key water quality parameters (temperature, pH, and DO) were checked regularly to maintain the water quality in optimum ranges (Table 3).

2.3. Experimental Procedures:

The experiment was conducted for 28 days. The four experimental feeds were randomly assigned in 12 tanks, resulting in 3 replications per treatment. In total, 10 fish with a mean initial length of 3.31 ± 0.14 cm and weight of 0.84 ± 0.3 g were randomly assigned to each of the 12 tanks from the common batch. About three-fourths of the water was changed twice a day before feeding (morning and afternoon). Adhered dirt inside the tank walls and small pieces of hose pipe used as fish shelters were cleaned twice a week.

The fish were hand-fed at their satiation level twice per day (8:00 am and 5:00 pm) and before every feeding, uneaten feed and feces were removed by siphoning. Before feeding, each *Tubifex* cube was thawed and given to the fish. Likewise, egg custard was thawed and crushed to make smaller pieces and sieved by a net with a 1 mm mesh size before feeding the fish.

2.4. Analytical Procedures and Calculations:

2.4.1. Fish Performance

At the end of the study, growth performances of individual fish were assayed by determining their weight and length gain, specific growth rate (SGR), and absolute and metabolic growth as described in Maas *et al.* (2021). Weight gain (g) was calculated as $W_{i^-}W_{i}$, where W_{f} is the final weight of the fish, and W_{i} is the initial weight of the fish.

Likewise, length gain (cm) was calculated as $L_{f^-} L_{ir}$ where L_f is the final length of the fish and L_i is the initial length of the fish. Absolute growth rate (GR_{abs'} g d⁻¹) was calculated as $W_{f^-} W_i/t$, where t is the duration of the experiment. Specific growth rate (SGR, % d⁻¹) was calculated as 100 × (LnW_f- LnW_i)/t. Geometric mean body weight ($W_{g'}$ g) and mean metabolic body weight ($MBW_{g'}$ kg^{0.8}) were calculated as $\sqrt{(W_{f^-} W_i)}$ and (Wg/1000)^{0.8}, respectively. Growth rate on metabolic weight ($GR_{mbw'}$ g kg^{-0.8} d⁻¹) was calculated as (W_{f^-} W_i)/($MBW_g \times t$). Survival rate (%) was calculated as N_i/N_i × 100, where N_f is the number of fish at the end of the experiment.

2.4.2. Determination of Moisture and Protein

At the end of the growth trial, three fish from each tank were randomly sampled to determine their protein and moisture contents. Fish samples were stored at -20°C until further analysis. Fish and feed samples were analyzed using the same methods. The pellet feed samples were analyzed as whole pellets. Frozen fish samples were ground and homogenized, and then fresh ground fish samples were taken to determine moisture and crude protein. Moisture was determined by oven drying at 105°C for 24 hours until achieving constant weight. Crude protein (N×6.25) was determined according to the Kjeldahl method (AOAC, 1995).

2.5. Statistical Analysis:

Statistical analysis was performed using the IBM Statistical Package for the Social Science (SPSS) program (version 26.0; NY, USA) (IBM, 2019). Normality was checked using the Shapiro–Wilk test. To check homogeneity of variance, Levene's test was performed. To determine group differences in growth performance, survival, and body protein, data were subjected to one-way ANOVA. The Tukey post hoc test was performed for comparison of the mean among different groups. Significance was considered at P<0.05.

3. Results

3.1. Water Quality Parameters:

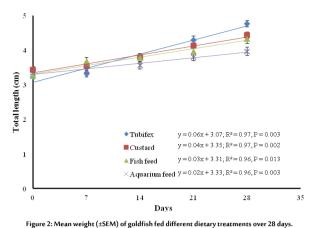
The ranges of temperature, pH, and DO are shown in Table 3. The results show that water quality parameters did not show any significant (P > 0.05) differences among the dietary treatments and were in the optimal ranges for goldfish juveniles.

Table 3: Water quality parameters (Mean±SEM) measured during the experiment over 28 days.				
Parameters	Tubifex	Custard	Fish feed	Aquarium feed
Temperature (°C)	26.05±0.08 ^a	26.35±0.22ª	27.21±0.61ª	26.26±0.14ª
pН	8.29±0.23 ^a	7.96±0.34ª	8.29±0.16 ^a	7.89±0.45ª
DO (mg/l)	7.85±0.26 ^a	7.59±0.21ª	6.89±0.27 ^a	7.33±0.33ª
The same superscripts in a row indicate no significant differences ($P > 0.05$)				

3.2. Growth Performance:

The influences of four dietary treatments on growth performance parameters are presented in Table 4, and Figs. 1 and 2. Initial length and weight of goldfish juveniles did not vary significantly among the dietary treatments (P > 0.1). All fish significantly increased in length and weight during the experiment (P < 0.05; Figs. 1 and 2). After the 28-day feeding trial, significant differences were observed in final total length (cm), final weight (g), length gain (cm), weight gain (g), absolute growth rate (g d⁻¹), and metabolic growth rate (g kg^{-0.8} d⁻¹) (P < 0.05). There were no significant differences in growth performance parameters among fish fed custard and Tubifex except length gain. Fish fed custard had the numerically highest absolute growth rate (0.06 g d⁻¹) followed by those fed *Tubifex* (0.05 g d⁻¹) and aquarium feed (0.04 g d⁻¹). The lowest growth rate (0.03 g d⁻¹) was observed in fish fed commercial fish feed (P < 0.05). Similar patterns were also observed in metabolic growth rate (g kg-0.8 d-¹)and SGR (% d⁻¹).

Figure 1: Mean length (±SEM) of goldfish fed different dietary treatments over 28 days.



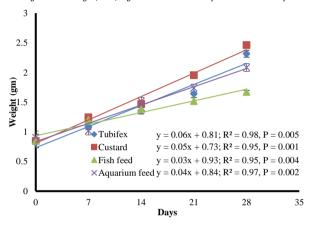


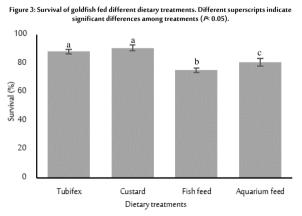
Table 4: Growth performance parameters (Mean ± SEM) of goldfish fed different dietary treatments

	Tubitex	Custard	Fish feed	Aquarium feed	Pvalue
Length gain (cm)	1.54±0.12 ^a	1.00±0.08 ^{bc}	1.08±0.11 ^{bc}	0.62±0.04°	0.001
Weight gain (g)	1.50±0.05 ^{ab}	1.61±0.07°	0.82±0.09°	1.18±0.08 ^a	< 0.001
Weight gain (%)	183.59±4.03 ^a	199.56±33.53 ^a	104.84±28.55 ^a	135.35±21.58ª	0.087
SGR (% d ⁻ ')	3.69±0.05 ^a	3.85±0.40 ^a	2.48±0.47 ^a	3.03±0.34ª	0.081
GR _{abs} (g d ⁻¹)	0.05±0.00 ^{ab}	0.06±0.00°	0.03±0.00°	0.04 ± 0.00^{a}	< 0.001
GR _{mbw} (g kg ^{-us} d ⁻¹)	10.35±0.18 ^a	10.91±1.09 ^a	6.56±1.20°	8.33±0.90 ^a	0.037

SGR = Specific growth rate; GRabs = Absolute growth rate; GRmbw = Metabolic grow Different superscripts in the same row indicate significant differences (P > 0.05)

3.3. Survival:

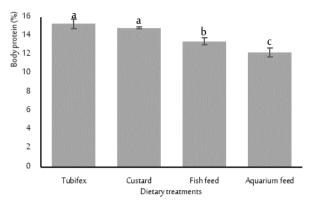
The percentage of survival is shown in Fig. 3. The highest survival rate was recorded in fish fed custard (91%), which was higher in percentage than those fed *Tubifex* (88%), but significantly higher than those fed aquarium feed (81%) and commercial fish feed (75%). The lowest survival rate was found in fish fed commercial fish feed. Aquarium fed fish had significantly higher survival than those fed commercial fish feed (P < 0.05).



3.4. Protein Content in Fish Body:

Whole-body protein (%, wet weight) is presented in Fig. 4. Like survival, there was no significant difference in body protein among fish fed *Tubifex* and custard (P > 0.05). However, fish fed *Tubifex* contained numerically higher body protein (15.28%) than those fed custard (14.86%). The lowest body protein (12.71%) was found in fish fed aquarium feed (P < 0.05).

Figure 4: Body protein (%, wet weight) of goldfish fed different feeds. Different superscripts indicate significant differences among treatments (P < 0.05)



4. Discussion

Feeds and feeding are crucial elements in the culture of aquatic animals. Among the various life stages, the juvenile stage is considered one of the most sensitive phases during their life cycle. Juveniles of goldfish collected from the local market were reared for 28 days in this experiment to explore the effects of live and artificial feeds on growth performance and survival.

The results of the present study revealed that goldfish juveniles fed proteinaceous feed, Tubifex and custard, exhibited higher growth performance than those fed fish feed and aquarium feed. The higher growth achieved in juveniles fed Tubifex is similar to the findings of Mohanta and Subramanian (2002) and Mellisa et al. (2018) who found that goldfish fed Tubifex exhibited better growth performance. It has already been proved in different studies that Tubifex is one of the potential live feed candidates for larvae of different aquarium fish species such as zebrafish (Brachydanio rerio) (Bouguenec, 1992), guppy (Poecilia reticulata) (Görelşahin et al., 2018), knifefish (Chitala chitala) (Sarkar et al., 2006), Siamese fighting fish (Betta splendens) (Mandal et al., 2010), and sailfin molly (Poecilia latipinna) (Mohideen et al., 2014). Moreover, Tubifex also exhibited better performance in other fish species. South American catfish, surubim (Pseudoplatystoma fasciatum) juveniles fed Tubifex, for example, exhibited higher growth performance than those fed other formulated feeds (Arslan et al., 2009). Likewise, higher growth performance by Tubifex was reported in two Asian catfish, Pangasius bocourti (Hung et al., 2002) and Clarias macrocephalus (Evangelista et al., 2005).

The differences in growth performance in the present study could be attributed to the nutrient composition in terms of protein content and the acceptability of the feeds, although many factors are related to making differences in growth performances. The adult goldfish can grow with vegetables matters, while juveniles of goldfish require a higher protein content in their feeds for better growth (Bandyopadhyay *et al.*, 2005). It has been reported that 40% protein is sufficient for optimal growth of goldfish (Mohanta and Subramanian, 2002). In the present study, the crude protein contents of the experimental feeds were 55.64, 43.08, 29.17, and 18.80% in *Tubifex*, custard, fish feed, and aquarium feed, respectively. Therefore, higher growth in *Tubifex*- and custard-fed

juveniles might be due to the presence of higher protein content in *Tubifex* and custard. The specific amino acids composition may play a great role in the growth performance of fish. Tubifex is rich in lysine (Yanar et al., 2003), which acts as a growth promoter in juvenile goldfish, and it is reported that goldfish juveniles require feeds with high lysine content (Gatlin, 1987). Therefore, Tubifex could be a potential live feed candidate for goldfish juveniles. However, Tubifex is related to health hazard issues as it grows in waste water and also acts as a host of a myxozoan parasite, Myxobolus cerebralis (Brinkhurst, 1996). Although custard had lower protein content than Tubifex, fish fed custard showed numerically higher growth performance than those fed *Tubifex*. This may be due to the softness, palatability, and nutritional composition, as well as high consumption, which provided energy for fish growth. Therefore, homemade custard could be a promising alternative to Tubifex for ornamental fish species because the preparation of custard is easy for households. Moreover, the development of custard feed could reduce the dependency on live feeds as well as operational costs.

The poor growth rate observed in fish fed the pelleted feed suggests that the pellets used in this study were not suitable for optimal growth of goldfish juveniles. Formulated feeds can only be used for larval rearing of many finfish species if the level of acceptance is adequate and the particle intake per unit time per liter of water is high enough to prevent rapid disintegration of the feed (Pillay, 1993). In the present study, commercial fish pellet was used to compare the palatability with other feeds. The growth rate of fish with appropriate quality and adequate quantity of feed mostly depends on voluntary feed intake and assimilation of nutrients (Diana et al., 1988; Sarkar et al., 2007). It has been reported that feed acceptability is influenced by chemical stimuli created by the feed (Mackie and Adron, 1978). Moreover, feed intake largely depends on certain crucial factors, such as feed size, type, physical appearance, and attractiveness (Sarkar et al., 2007). Although fish feed contained higher protein (29.17%) than aquarium feed (18.18%), the results showed that goldfish juveniles fed fish feed had significantly lower growth (P < 0.05). The crude protein present in the fish feed might have higher indigestible protein for goldfish, which, therefore, affected the feed utilization. Furthermore, it can be speculated that more energy was spent in processing the fish feed after ingestion resulted in poor growth.

Higher survival determines the success of any aquaculture operation. The survival rates were comparable between fish that consumed *Tubifex* and custard (P > 0.05) but significantly higher than those fed aguarium and fish feed (P < 0.05). In accordance with the present study, Mellisa et al. (2018) and Mohanta and Subramanian (2002) also recorded comparatively higher survival rates in goldfish juveniles fed Tubifex. The improvement in survival by Tubifex was also observed in Pangasius bocourti (Hung et al., 2002), Betta splendens(Mandal et al., 2010), Pseudoplatystoma fasciatum (Arslan et al., 2009), Poecilia latipinna (Mohideen et al., 2014), and Poecilia reticulata (Görelşahin et al., 2018). Lower survival rates in goldfish juveniles fed fish feed may indicate the inappropriateness of commercial feeds for goldfish. Kaiser et al. (2003) also reported significantly lower survival rates in goldfish fed artificial feed than those fed live feed (Artemia) and combination, which is in line with the present study.

The findings of this study revealed that fish fed proteinaceous feeds had higher body protein content than those fed feed with lower protein levels. The highest body protein content was found in fish fed *Tubifex*, whereas the lowest body protein content was reported in fish fed aquarium feed. It is reported that goldfish can easily assimilate protein in their body and thus egest less nitrogen (Bandyopadhyay *et al.*, 2005); however, it depends on feed quality. Bandyopadhyay *et al.* (2005) found that goldfish fed commercial feed had higher nitrogen and lipid excretion, and therefore, protein was not assimilated in the body, which resulted in poor feed utilization. Although *Tubifex* contained comparatively higher protein content than custard, the present study revealed numerically higher growth performance in fish fed custard than those fed *Tubifex*. In the present study, nitrogen balance was not investigated; therefore, further study is needed to solve this paradox.

5. Conclusions

The present study identified suitable feed for goldfish juveniles. In goldfish juveniles, custard meal and *Tubifex* yielded better growth than those fed fish feed and aquarium feeds. Custard meal and *Tubifex* not only reduced mortality but also improved the protein content in muscle. Considering the overall growth performances, availability, price, formulation, and ecological and economic benefits, custard meal could be a suitable feed for the juveniles of goldfish and other ornamental species. However, digestion and assimilation of the tested feeds in this study deserve further investigation.

Biographies

Roshmon Thomas Mathew

Fish Resources Research Center, King Faisal University, Al Ahsa, Saudi Arabia, rmathew@kfu.edu.sa, 00966552367650

Dr. Mathew is an Indian assistant professor. He obtained his PhD in Marine Biology from the Department of Studies in Marine Biology, Karnataka University, India. His research interests include multidisciplinary fields such as aquaculture, breeding of aquatic organisms, marine ecology, fisheries resources management, etc. He is a member of several aquaculture and marine conservation agencies and has published several articles in peer-reviewed journals. ORCID: 0000-0002-9292-7000

Sudip Debnath

Fisheries and Marine Resource Technology Discipline, Khulna University, Khulna, Bangladesh, sudip.fmrt@ku.ac.bd, 008801719636883

Mr. Debnath is a Bangladeshi teaching assistant with an MSc in Aquaculture and Marine Resource Management from Wageningen University, The Netherlands. His research interests include fish biology, nutrition and various types of aquaculture systems. He has published several articles in Scopus indexed journals. ORCID: 0000-0003-3955-1777

Pankaj Kundu

Fisheries and Marine Resource Technology Discipline, Khulna University, Khulna, Bangladesh, pankajkundu02@gmail.com, 008801787623026

Mr. Pankaj is a Bangladeshi researcher and obtained his MSc in Aquaculture from Khulna University, Dhaka, Bangladesh. He is keen to understand the biology and production of aquatic living organisms. He is currently working as a fisheries development officer in the Suchana Programme of WorldFish, Dhaka, Bangladesh.

Yousef Ahmed Alkhamis

College of Agriculture and Food Science, King Faisal University, Kingdom of Saudi Arabia, yalkhamis@kfu.edu.sa, 00966135898724

Dr. Alkhamis is an assistant professor from Saudi Arabia. He is a faculty member in the College of Agriculture and Food Sciences and serving as the director in the Fish Resources Research Center of King Faisal University, Saudi Arabia. He has been working on multidisciplinary fields such as aquaculture, breeding of aquatic organisms, and marine phytoplankton. He obtained his PhD from

the School of Science and Engineering, Flinders University, Australia. ORCID: 0000-0001-9796-2668

Md. Mostafizur Rahman

Department of Disaster and Human Security Management, Bangladesh University of Professionals, Dhaka, Bangladesh, mostafizur@bup.edu.com, 008801769028446

Dr. Mostafizur Rahman is a Bangladeshi assistant professor. He obtained his PhD in Coastal Engineering and Disaster Management from the University of the Ryukyus, Okinawa, Japan. He has been working on multidisciplinary fields such as aquaculture, aquatic environment, disaster risk reduction, public health, human behavior, etc. ORCID: 0000-0002-0732-9437

Md. Moshiur Rahman

Fisheries and Marine Resource Technology Discipline, Khulna University, Khulna, Bangladesh, mrahmankufmrt@gmail.com, 008801764697000

Dr. Moshiur Rahman is a professor from Bangladesh. He completed his PhD in fish behavioral ecology from the University of Western Australia. Currently, he is working on different projects for culture and conservation of endangered fish species at the University of California, Davis. He has several publications in high quality journals. ORCID: 0000-0001-8319-395X

Md. Golam Sarower

Fisheries and Marine Resource Technology Discipline, Khulna University, Khulna, Bangladesh, sarower@ku.ac.bd, 008801731443838

Dr. Sarower is a Bangladeshi professor working in the Fisheries and Marine Resource Technology Discipline at Khulna University where he has been a faculty member since 1997. He accomplished his PhD in 2004 from the University of Tokyo, Japan. His research interests lie in the area of molecular genetics, biochemistry, and microbiology, ranging from theory to research. He has a number of publications in renowned journals. Scopus ID: 6506794203

Sheikh Mustafizur Rahman

Fisheries and Marine Resource Technology Discipline, Khulna University, Khulna, Bangladesh, mustafizfmrt@yahoo.com, 0088-01920-282-607

Dr. Mustafizur Rahman is a Bangladeshi professor with a PhD in Marine Sciences from Tokyo University of Marine Science and Technology, Japan. He has successfully completed many funded projects and published several articles in peer-reviewed journals. His research interests include cryobiology, fish breeding, fish nutrition, plankton biology, aquaculture, and germ cell transplantation. ORCID: 0000-0001-6757-5472

References

- Abi-Ayad, A. and Kestemont, P. (1994). Comparison of the nutritional status of goldfish (*Carassius auratus*) larvae fed with live, mixed or dry diet. Aquaculture, **128**(1-2), 163–76. DOI: 10.1016/0044-8486(94)90111-2
- AOAC. (1995). Official Methods of Analysis of the Association of Official Analytical Chemists International, 16thed. Washington, DC, Arlington, VA: Association of Official Analytical Chemists.
- Arslan, M., Dabrowski, K. and Portella, M.C. (2009). Growth, fat content and fatty acid profile of South American catfish, surubim (*Pseudoplatystoma fasciatum*) juveniles fed live, commercial and formulated diets. *Journal of Applied Ichthyology*, **25**(1), 73–8. DOI: 10.1111/j.1439-0426.2008.01154.x
- Bandyopadhyay, P., Swain, S.K. and Mishra, S. (2005). Growth and dietary utilisation in goldfish (*Carassius auratus* Linn.) fed diets formulated with various local agro-produces. *Bioresoure Technology*,96(6), 731–40. DOI: 10.1016/j.biortech.2004.06.018
- Bódis, M., Kucska, B. and Bercsé, M. (2007). The effect of different diets on the growth and mortality of juvenile pikeperch (*Sander lucioperca*) in the transition from live food to formulated feed. *Aquaculture International*, **15**(1), 83–90. DOI: 10.1007/s10499-006-9063-0

Bouguenec, V. (1992). Oligochaetes (Tubificidae and Enchytraeidae) as

food in fish rearing: a review and preliminary tests. *Aquaculture*, **102**(3), 201–17. DOI: 10.1016/0044-8486(92)90149-F

- Brinkhurst, R.O. (1996). On the role of tubificid oligochaetes in relation to fish disease with special reference to the myxozoa. *Annual Review of Fish Diseases*, 6(1), 29–40. DOI: 10.1016/S0959-8030(96)90004-6
- Bryant, P.L. and Matty, A.J. (1980). Optimisation of Artemia feeding rate for carp larvae (*Cyprinus carpio* L.). *Aquaculture*,**21**(3), 203–12. DOI: 10.1016/0044-8486(80)90131-3
- Cruz, E.M. and James, C.M. (1989). The effects of feeding rotifers (*Brachionus plicatilis typicus*) on the yield and growth of tilapia (*Oreochromis spilurus*) fry. *Aquaculture*,**77**(4), 353–61. DOI: 10.1016/0044-8486(89)90219-6
- Diana, J.S., Kohler, S.L. and Ottey, D.R. (1988). A yield model for walking catfish production in aquaculture systems. *Aquaculture*,71(1-2), 23–35. DOI: 10.1016/0044-8486(88)90270-0
- Evangelista, A.D., Fortes, N.R. and Santiago, C.B. (2005). Comparison of some live organisms and artificial diet as feed for Asian catfish *Clarias macrocephalus* (Gunther) larvae. *Journal of Applied Ichthyology*, **21**(5), 437–43. DOI: 10.1111/j.1439-0426.2005.00643.x
- Fermin, A.C. and Recometa, R.D. (1988). Larval rearing of bighead carp, Aristichthys nobilis Richardson, using different types of feed and their combinations. Aquaculture Research, 19(3), 283–90. DOI: 10.1111/j.1365-2109.1988.tb00431.x
- Gatlin, D.M. (1987). Whole-body amino acid composition and comparative aspects of amino acid nutrition of the goldfish, golden shiner and fathead minnow. *Aquaculture*, **60**(3-4), 223–9. DOI: 10.1016/0044-8486(87)90289-4
- Görelşahin, S., Yanar, M. and Kumlu, M. (2018). The effects of stocking density, Tubifex feeding and monosex culture on growth performance of guppy (*Poecilia reticulata*) in a closed indoor recirculation system. *Aquaculture*, **493**(1), 153–7. DOI: 10.1016/j.aquaculture.2018.05.004
- Hung, L.T., Tuan, N.A., Cacot, P. and Lazard, J. (2002). Larval rearing of the Asian Catfish, *Pangasius bocourti* (Siluroidei, pangasiidae): Alternative feeds and weaning time. *Aquaculture*, **212**(1), 115– 27. DOI: 10.1016/S0044-8486(01)00737-2
- IBM Corp. Released.(2019). IBM SPSS Statistics for Windows, Version 26.0., Armonk, NY: IBM Corp
- Kaiser, H., Endemann, F. and Paulet, T.G. (2003). A comparison of artificial and natural foods and their combinations in the rearing of goldfish, *Carassius auratus* (L.). *Aquaculture Research*, **34**(11), 943–50. DOI: 10.1046/j.1365-2109.2003.00948.x
- Kestemont, P. (1995). Influence of feed supply, temperature and body size on the growth of goldfish *Carassius auratus* larvae. *Aquaculture*, **136**(3-4), 341–9. DOI: 10.1016/0044-8486(95)00060-7
- Lavens, P. and Sorgeloos, P. (2000). The history, present status and prospects of the availability of Artemia cysts for aquaculture. *Aquaculture*, **181**(3-4), 397–403. DOI: 10.1016/S0044-8486(99)00233-1
- Maas, R.M., Verdegem, M.C.J., Debnath, S., Marchal, L. and Schrama, J.W. (2021). Effect of enzymes (phytase and xylanase), probiotics (B. amyloliquefaciens) and their combination on growth performance and nutrient utilisation in Nile tilapia. *Aquaculture*,533(1-4), 1–9. DOI: 10.1016/j.aquaculture.2020.736226
- Mackie, A.M.and Adron, J.W. (1978). Identification of inosine and inosine 5'-monophosphate as the gustatory feeding stimulants for the turbot, Scophthalmus maximus. Comparative Biochemistry and Physiology Part A Physiology,60(1), 79–83. DOI: 10.1016/0300-9629(78)90040-3
- Malla, S. and Banik, S. (2015). Larval rearing of an endangered catfish, Ompok bimaculatus (Bloch, 1794) with live and artificial diets: A preliminary study in Tripura, India. International Journal of Fauna and Biological Studies, 2(5), 16–21.
- Mandal, S.C., Sahu, N.P., Kohli, M.P.S., Das, P., Gupta, S.K. and Munilkumar, S. (2010). Replacement of live feed by formulated feed: Effect on the growth and spawning performance of Siamese fighting fish (*Betta splendens*, Regan, 1910). *Aquaculture Research*, **41**(11), 1707–16. DOI: 10.1111/j.1365-2109.2010.02564.x
- Mellisa, S., Rahimi, S.A.E. and Umiati, U. (2018). The effect of different live feeds on the growth and survival of comet goldfish *Carrasius auratus* larvae. *IOP Conference SeriesEarth and Environmental Science. Institute of Physics Publishing*, **216**(1), 012025. DOI: 10.1088/1755–1315/216/1/012025
- Mohanta, K.N. and Subramanian, S. (2002). Effect of diets with protein

from different sources on the growth of goldfish, *Carassius auratus.Israeli Journal of Aquaculture*, **54**(3), 134–140. DOI: 10.46989/001c.20321

- Mohideen, A.K.S., Sheriff, M.A. and Altaff, K. (2014). Effect of three different feeds on the growth and survival of sailfin molly *Poecilia latipinna* (Lesueur, 1821). *Revelation and Science*, 4(1), 45–8. https://journals.iium.edu.my/revival/index.php/revival/article/vi ew/108
- Nik Sin, N.N.and Shapawi, R. (2017). Innovative egg custard formulation reduced rearing period and improved survival of giant freshwater prawn, macrobrachium rosenbergii, larvae. *Journal of the World Aquaculture Society*, **48**(5), 751–59. DOI: 10.1111/JWAS.12391
- Ota, K.G. and Abe, G. (2016). Goldfish morphology as a model for evolutionary developmental biology. *Wiley Interdisciplinary Reviews: Developmental Biology*, **5**(3), 272–95. DOI: 10.1002/wdev.224
- Pillay, T.V.R. (1993). *Aquaculture: Principles and Practices*. Cambridge, USA: Beekman Books Incorporated.
- Santiago, C.B., Gonzal, A.C., Ricci, M. and Harpaz, S. (2003). Response of bighead carp Aristichthys nobilis and Asian catfish Clarias macrocephalus larvae to free-living nematode Panagrellus redivivus as alternative feed. Journal of Applied Ichthyology, 19(4), 239–43. DOI: 10.1046/j.1439-0426.2003.00454.x
- Sarkar, U.K., Deepak, P.K., Negi, R.S., Qureshi, T.A. and Lakra, W.S. (2007). Efficacy of different types of live and non-conventional diets in endangered clown knife fish *Chitala chitala* (Hamilton-Buchanan) during its early life stages. *Aquaculture Research*, **38**(13), 1404– 10. DOI: 10.1111/j.1365-2109.2007.01803.x
- Sarkar, U.K., Lakra, W.S., Deepak, P.K., Negi, R.S., Paul, S.K. and Srivastava, A. (2006). Performance of different types of diets on experimental larval rearing of endangered *Chitala chitala* (Hamilton) in recirculatory system. *Aquaculture*, **261**(1), 141–50. DOI: 10.1016/j.aquaculture.2006.06.051
- Sharma, M. (2020). Ornamental fish rearing and breeding-a new dimension to aquaculture entrepreneurship in Himachal Pradesh. *International Journal of Fisheries and Aquatic Studies*, 8(2), 157–62.
- Sontakke, R., Chaturvedi, C.S., Saharan, N., Tiwari, V.K., Haridas, H. and Babitha Rani, A.M. (2019). Growth response, digestive enzyme activity and stress enzyme status in early stages of an endangered fish, *Notopterus chitala* (Hamilton, 1822) fed with live feed and formulated diet. *Aquaculture*, **510**(1), 182–90. DOI: 10.1016/j.aquaculture.2019.05.042
- Sorgeloos, P., Dhert, P. and Candreva, P. (2001). Use of the brine shrimp, Artemia spp., in marine fish larviculture. *Aquaculture*, **200**(1-2), 147–59. DOI: 10.1016/S0044-8486(01)00698-6
- Sultan Mohideen, A.K., Sheriff, M.A. and Altaff, K. (2014). Effect of three different feeds on the growth and survival of sailfin molly *Poecilia latipinna* (Lesueur, 1821). *Revelation and Science*, 4(1), 45–8.
- Yanar, M., Yanar, Y. and Genç, M.A. (2003). Nutritional composition of *Tubifex tubifex* Müler, 1774 (Annelidae). *E.U. Journal of Fisheries* and Aquatic Sciences, 20(1-2), 103–10.